Onsite by Avetta – The Client focused mobile app provides users instant live access, to all compliance information, from Suppliers workers and their own employees companies and Assets if necessary

Your team has the data they need at their fingertips to log workers in and out, check competence, complete toolbox, fatigue, and evacuation checks, and to make informed decisions about the workforce on site

Client App iOS Download
Client App Android Download
Avetta



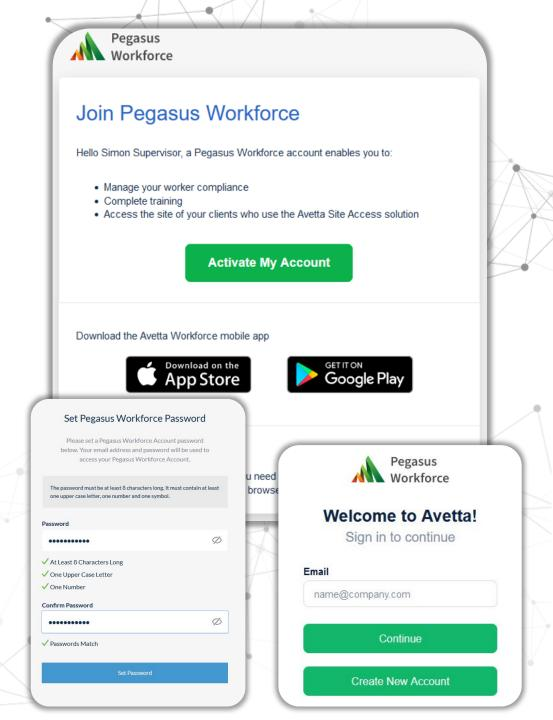


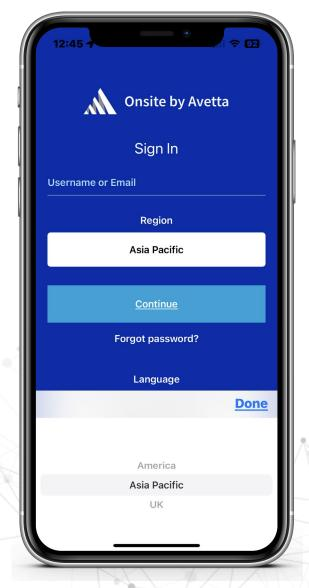
Invitation to access the Mobile App starts with an email requesting you to activate your Pegasus Workforce Account (previously called Pegasus Gateway Account)

Create your personal password for that registered email address

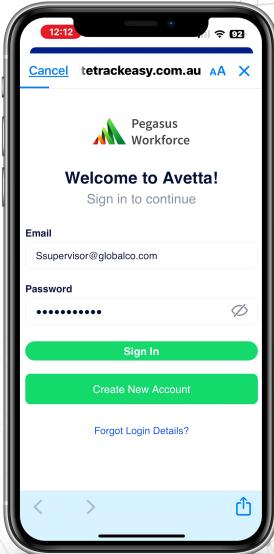
Access will be granted to other Avetta tools such as Client Portal and Onsite, but for now, use this account for the Onsite Mobile by Avetta app












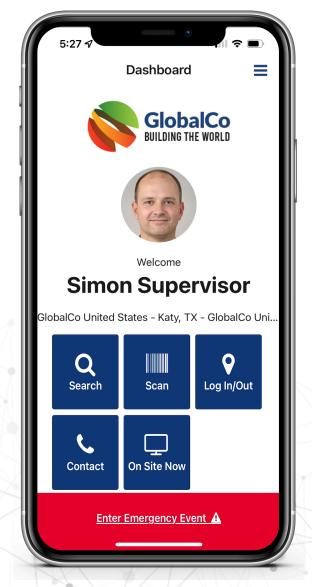


Choose region and language options if outside Australia

Sign in with your

- 1. Onsite Account or
- 2. Pegasus Gateway Account

Setup a Pin Code to save having to input credentials every time



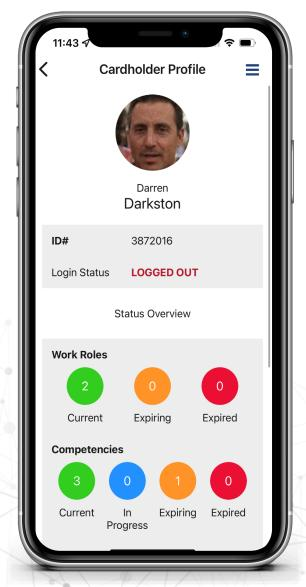
Once in Home page shows location and your approved functions



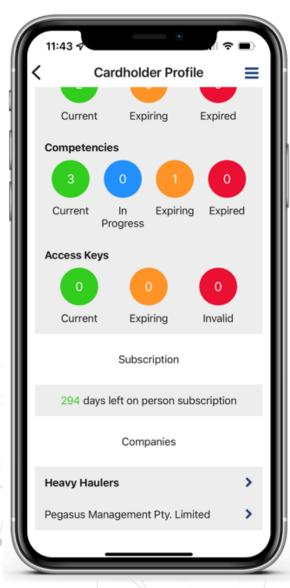
Can search for a worker or scan their QR Code to find them instantly



Contact easily brings up details for the Avetta support team for that Client



Once worker found, you can see photo, ID and site access status



Review Roles, Competencies, Access Keys and Company details



Investigate current
Competencies in detail
and review expiry dates
where applicable

Sign out of the app from option button in top right.

Functions available all depend upon your permissions granted

- Emergency Events
- Covid Reports
- Events
- Onsite Now
- Log in/out

For more information and videos Click or scan this QR Code





